

HG-186A

Shipped in packet-tape reel(4,000pcs per reel)

Notice: It is requested to read and accept "IMPORTANT NOTICE" written on the back of the front cover of this catalogue.

Absolute Maximum Ratings

Item	Symbol	Limit	Unit
Max. Input Voltage	V _c	8	V
Max.Input Power	P _D	150	mW
Operating Temp. Range	Topr.	−40 ~ +125	°C
Storage Temp. Range	Tstg.	−40 ~ +150	°C



●Electrical Characteristics(Ta=25°C)

Item	Symbol	Conditions	Min.	Тур.	Max.	Unit
Output Hall Voltage	V _H *	B=50mT, V _C =6V	80		110	mV
Input Resistance	Rin	B=0mT, I_{C} =0.1mA	2,200	2,400	3,200	Ω
Output Resistance	R _{out}	B=0mT, I _C =0.1mA	4,400	4,800	6,400	Ω
Offset Voltage	V _{os} (V _u)	B=0mT, V _C =6V	-8		8	mV
Temp. Coefficient of V _H	αV _H	B=50mT, I_C =1mA Ta=25 \sim 125 $^{\circ}$ C			-0.08	%/C
Temp. Coefficient of Rin	αRin	B=0mT, I _C =0.1mA Ta=25∼125°C			0.3	%/C
Linearity	ΔK	B=0.1/0.5T, I _C =1mA			2	%

Notes : 1. $V_H = VHM - V_{os}(V_u)$ (VHM:meter indication)

3.
$$\alpha R_{in} = \frac{1}{R_{in}(T_1)} X \frac{R_{in}(T_2) - R_{in}(T_1)}{(T_2 - T_1)} X 100$$

 $T_1 = 25^{\circ}C, T_2 = 125^{\circ}C$

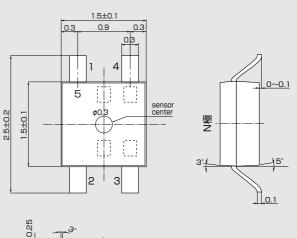
 $\mathsf{K} = \frac{\mathsf{V}_\mathsf{H}}{\mathsf{I}_\mathsf{C} \bullet \mathsf{B}}$

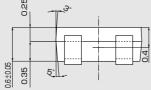
 $B_1 = 0.5T$, $B_2 = 0.1T$

Taping



Dimensional Drawing(Unit : mm)

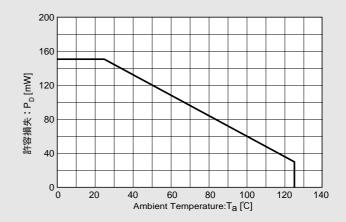




Pinning					
Input	1 (±)	3(∓)			
Output	2(生)	4(干)			

● Characteristic Curves

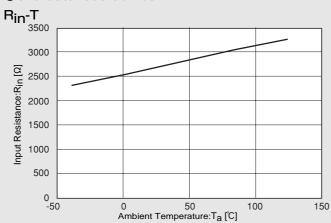
Allowable Package Power Dissipation

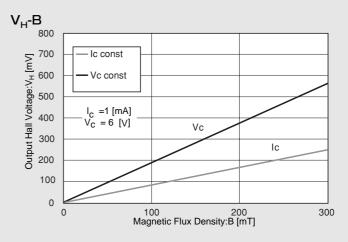


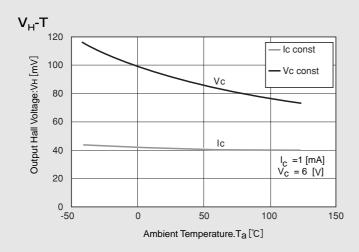
Certain applications using semiconductor devices may involve potential risks of personal injury, property damage, or loss of life. In order to minimize these risks, adequate design and operating safeguards should be provided by the customer to minimize inherent or procedural hazards. Inclusion of AKE products in such applications is understood to be fully at the risk of the customer using AKE devices or systems.

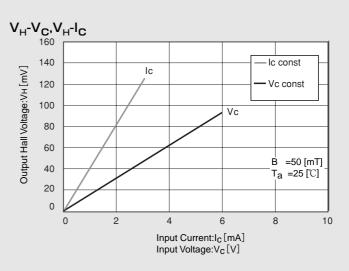
- •Handling precautions required for preventing electrostatic discharge.
- •This product contains galium arsenide (GaAs) .Handling and discarding precautions required.

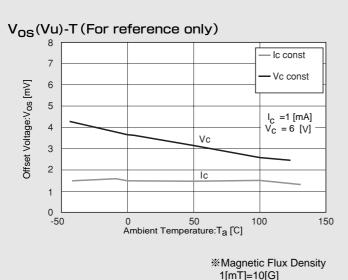
Characteristic Curves

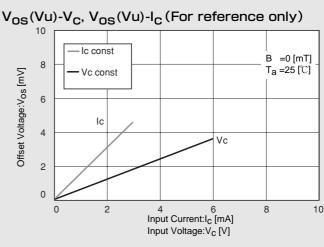












In This Example : Rin=2659 (Ω) , V $_{OS}$ =3.44 (mV) , [V $_{C}$ =6 (V)]

b

С

g

h

İ

k

IMPORTANT NOTICE

- These products and their specifications are subject to change without notice.
 When you consider any use or application of these products, please make inquiries the sales office of Asahi Kasei EMD Corporation (AKEMD) or authorized distributors as to current status of the products.
- AKEMD assumes no liability for infringement of any patent, intellectual property, or other rights in the application or use of any information contained herein.
- Any export of these products, or devices or systems containing them, may require an
 export license or other official approval under the law and regulations of the country of
 export pertaining to customs and tariffs, currency exchange, or strategic materials.
- AKEMD products are neither intended nor authorized for use as critical components_{Note1}) in any safety, life support, or other hazard related device or system_{Note2}), and AKEMD assumes no responsibility for such use, except for the use approved with the express written consent by AKEMD. As used here:

Note1) A critical component is one whose failure to function or perform may reasonably be expected to result, whether directly or indirectly, in the loss of the safety or effectiveness of the device or system containing it, and which must therefore meet very high standards of performance and reliability.

Note2) A hazard related device or system is one designed or intended for life support or maintenance of safety or for applications in medicine, aerospace, nuclear energy, or other fields, in which its failure to function or perform may reasonably be expected to result in loss of life or in significant injury or damage to person or property.

person or property.

• It is the responsibility of the buyer or distributor of AKEMD products, who distributes, disposes of, or otherwise places the product with a third party, to notify such third party in advance of the above content and conditions, and the buyer or distributor agrees to assume any and all responsibility and liability for and hold AKEMD harmless from any and all claims arising from the use of said product in the absence of such notification.

ASAHI KASEI EMD CORPORATION

Headquaters

1-23-7 Nishi-Shinjyuku、Shinjyuku-ku, Tokyo 160-0023, Japan

TEL: +81-3-6911-2800 FAX: +81-3-6911-2815

Osaka Office

1-2-6 Dojimahama Kita-ku, Osaka 530-8205, Japan

TEL. +81-6-6347-3133 FAX.+81-3-6911-2815

Europe Office

Market House, 19/21 Market Place, Wokingham, Berkshire, RG40 1AP, U.K.

TEL: +44-118-979-5777 FAX: +44-118-979-7885

Shanghai Office

Room2321, Shanghai Central Plaza, 381 Huaihai Zhong Road, Shanghai 200020, Chaina

TEL. +86-21-6391-6111 FAX.+86-21-6391-6686

Seoul Office

8th fi.,KTP B/D,27-2 Yoido-dong,Youngdungpo-gu,Seoul 150-742,Korea

TEL. +82-2-3775-0990 FAX.+82-2-3775-1991

AKM Semiconductor,Inc

Western US Sales

1731 Technology Dr Suito 500 San Jose, CA95110, USA

TEL. +1-408-436-8580 FAX.+1-408-436-7591

Eastern US Sales

629 Bamford Road Cherry Hill, NJ 08003, USA

TEL. +1-856-424-7211 FAX.+1-856-424-7344

URL

http://www.akemd.com

North American Distributor: GMW Associates

955 Industrial Rd, San Carlos, CA 94070, USA TEL. +1-650-802-8292 FAX. +1-650-802-8298

EMAIL sales@gmw.com WEB www.gmw.com